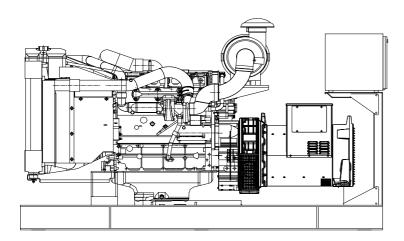


Volvo TAD530GE diesel engine

Newage/Stamford UCI224G alternator









Standard Generator Features

- AMF, Automatic mains failure unit
- Heavy duty type, 4 cylinder, water cooled engine
- ⋄ 60°C tropical type radiator
- ♦ Starter motor
- Lead acid battery
- Charging alternator
- ♦ Battery charge redressor
- Heavy duty, brushless type alternator
- ♦ Base frame with anti-vibration units
- Industrial type silencers
- ♦ Flexible exhaust compensator
- > Block water heater unit
- ♦ Control panel with digital-automatic main control module
- Fan, fan drive, charging alternator drive and all rotating parts covered
- Radiator matrix covered by metal mesh against the mechanical damages
- Fabricated and welded steel base frame
- Anti-vibration mountings
- Engine and alternator manufacturer test reports
- Factory load, performance and function tests

Optional Features

- Automatic load transfer panel
- Automatic syncronization and power sharing systems
- Soundproof canopy
- Container type enclosers
- Road trailer
- ♦ Job-site trailer
- Protection circuit breaker
- ♦ Air start
- ♦ Remote type radiator
- ♦ Base fuel tank
- External type fuel tank
- Automatic fuel transfer system
- Residential silencer

Standby		Prime	
kVA	kW	kVA	kW
91	73	83	66

Volvo TAD530GE Engine

Standard Features

The TAD530GE is a powerful, reliable and economical Generating Set diesel

Durability & low noise levels

Designed for easiest, fastest and most economical installation. Well-balanced to produce smooth and vibration-free operation with low noise level.

Low exhaust emission levels

The state of the art, high-tech injection and charging system with low internal losses contributes to excellent combustion and low fuel consumption. The TAD530GE is certified for EU Stage2 exhaust emission regulations.

Easy service & maintenance

Easily accessible service and maintenance points contribute to the ease of service of the engine.

Model	Standby kW		Prime kW	
Model	Gross	Net	Gross	Net
TAD530GE	89	71	80	64

Cooling System

Type Tropical, heavy duty type

Ambient temperature, °C 60 Engine+Radiator coolant cap., Liters 19.7 Jacket coolant flow, Liters / sec 2.71 Efficient cooling system thermostatically controlled

- ♦Belt driven coolant pump
- ♦Fan guard
- ◆Belt guard

Technical Description

- Optimized cast iron cylinder block with optimum distribution of forces
- ♦Piston cooling for low piston temperature and reduced ring temperature
- Drop forged connection rods
- ♦ Crankshaft hardened bearing surfaces and fillets for moderate load on main and bigend bearings
- ◆Keystone top compression rings for long service life
- Replaceble valve guides and valve seats
- ◆Three PTO positions at flywheel end
- ◆Lift eyelets

Fuel System

Type of injection system Direct injection

Fuel injection pump Bosh single injection pump

Total Fuel flow, Liter/h 360

Governor type Heinzmann EDC4

- Six hole fuel injection nozzles
- Direct injection unit pumps
- Washable fuel prefilter with water seperator
- Rotary low pressure fuel pump
- Fine fuel filter of disposible type

Features

- Governor with can-bus communication
- ◆Compact design
- ♦High power to weight ratio
- ◆Emissions compliant
- ♦Noise optimized engine design

Fuel Consumption

grams per kWh %100 Load 218 g/kWh

> %75 Load 218 g/kWh %50 Load 226 g/kWh %25 Load 263 g/kWh

Technical Specifications

Manufacturer VOI VO توليد كننده TAD530GE Model مدل Type 4 cycle, water-cooled, diesel engine Number of cylinders تعداد سيلندرها In-line Cylinder arrangement آرايش سيلندرها Displacement, Liters 4 76 جا به جایی Bore X Stroke, mm 108 X 130 قطر سیلندر **x** کورس پی

Compression Ratio 18.1 نسبت تراكم Combustion System Direct injection Turbocharged, air-to-air intercooled

Aspiration Rotation چرخش Anti-clockwise viewed towards flywheel چرخش Gross engine power, kWb 89

6

BMEP gross, bar 17

Fan Power, kWm

دمای گاز خروجی از اگزوز Exhaust gas temp.(after turbo) 557 °C جریان هوای خروجی از اگزوز Exhaust gas flow (after turbo) 18.4 m³ / min

Lubricating System

Pressurized Type Capacity, Liters 13

Lub oil pressure, bar 4

Oil dipstick

قدرت ناخالص موتور

قدرت فن

◆Full flow disposable spin-on oil filter, for extra high filtration Rotary type lubricating oil pump driven by crankshaft

Electrical System

Bosh, 12 Volt, 55Amp

Starter motor (DC) Bosh / EV Starter motor power 3.1 kW

Newage/Stamford UCI224G Alternator

Standard Features

Winding&Electrical Performance

All generator stators are wound to 2/3 pitch. This eliminates triplen (3rd, 9th, 15th...) harmonics on the voltage waveform and is found to be the optimum design for trouble-free supply of non-linear loads. The 2/3 pitch design avoids excessive neutral currents sometimes seen with higher winding pitches, when in parallel with the mains. A fully connected damper winding reduces oscillations during paralelling. This winding, with the 2/3 pitch and carefully selected pole and tooth designs, ensures very low waveform distortion.

SX460 AVR

With this self excited control system the main stator supplies power via the Automatic Voltage Regulator (AVR) to the exciter stator. The high efficiency semiconductors of the AVR ensure positive build-up from initial low levels of residual voltage.

This exciter rotor output is fed to the main rotor through a three phase full wave bridge rectifier. This rectifier is protected by a surge suppressor against surges caused, for example, by short circuit.

Terminals&Terminal Box

Standard generators are 3-phase reconnectable with 12 ends brought out to the terminals, Which are mounted on a cover at the non-drive end of the generator. A sheet steel terminal box contains the AVR and provides ample space for the customers wiring and gland arrangements. It has removable panels for easy access.

Shaft&Keys

All generator rotors are dynamically balanced to better than BS6861:Part 1 Grade 2.5 for minimum vibration in operation. Two bearing generators are balanced with a half key.

Insulation / Impregnation

The insulation system is class 'H'

All wound components are impregnated with materials and processes designed specifically to provide the high build required for static windings and the high mechanical strength required for rotating components.

Standards

Newage Stamford industrial generators meet the requirements of **BS EN** 60034 and the relevent section of other international standards such as **BS5000,VDE0530, NEMA MG1-32, IEC34, CSA C22.2-100, AS1359**Other standards and certifications can be considered on request

Quaility Assurance

Generators are manufactured using production procedures having a quaility assurance level to BS EN ISO 9001.

Model	Standby		Prime	
Model	kVA	kW	kVA	kW
UCI224G	90.8	72.6	85	68

Technical Specifications

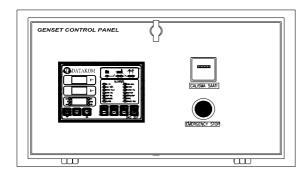
Manufacturer	NEWAGE / STAMFOR	تولید کننده RD
Model	UCI224G	ر مدل
Туре	4-Poles, Rotating Field	
Standby power at rated voltage	90.8 kVA	توان standby در ولتاژ نامی
Efficiency, %	90	راندمان
Power factor	0.8	ر ضریب قدرت
Phase	3	فاز
Frequency, Hz	50	فر کانس
Speed, Rpm	1500	عر دین سرعت
Voltage, V	380/415	ولتاژ
Excitation	Self excited	سيستم تحريك
Stator windings	2/3 Pitch factor	
Regulation	AVR, Automatic Voltage	تنظیم ولتاژ ge Regulator
Voltage Regulator	SX460	رگولاتور ولتاژ
Voltage Regulation, %	± 1.5	درصد تنظيم ولتاژ
R.F.I Suppression	BS EN 61000-6-2 & B	S EN 61000-6-4
	VDE0875G, VDE 0875	5N
Waveform distortion	No Load <1.5% Non d	istorting balanced
	linear load<5.0%	
Rotor	Dynamic balanced	روتور
Overspeed, Rpm	2250	حداكثر سرعت مجاز
Short circuit current	< 300%	جریان اتصال کوتاه
TIF	Less than 50	, , , , , , , , , , , , , , , , , , , ,
Insultion class	Н	كلاس عايق
Construction	Single bearing, direct	نحوہ کوپلینگ coupled
Coupling	Flexible	كويلىنگ
Stator winding	Double layer concentr	٧.
Connection	WYE	اتصال
Protection class	IP23	كلاس حفاظت
Cooling air volume,m3 / sec	0.216	دبی هوای خنک کننده

Optional Equipment

- Optional Permanent Magnet Generator (PMG) provides an isolated power supply to the excitation control system
- Anti Condensation Heaters
- ◆Air Filters
- ◆Temperature Indication RTD's
- ♦Winding Protection Thermistors
- ◆Quadrature Droop kit for Parallel Operation
- SX440 AVR with 1% Regulation and 2 Phase Sensing
- ♦SX421 AVR with 3 Phase Sensing and improved Regulation 0.5%
- ♦MX341 (PMG) 1% Regulation with 2 Phase Sensing
- \diamond MX321 (PMG) with 3 Phase Sensing and improved Regulation 0.5%

Control Panel

Standard Equipments



- ◆Datakom DKG307 digital automatic control module
- ◆Hourmeter
- Emergency stop button

Features

Automatic mains failure with genset control and protection

Remote Start operation capability

Analogue temperature and oil pressure inputs

Genset KW and Power Factor measurement

Engine hours run counter

Periodic maintenance request display

165 programmable parameters

Battery backed-up real time clock

Weekly operation schedule programs

Daily, weekly, monthly exerciser

Event logging with time stamp

Statistical counters

Serial RS-232 data output for telemetry on PC

Free MS-Windows remote monitoring SW

Configurable analogue inputs: 2

Configurable digital inputs: 7

Configurable relay outputs: 2

Output expansion capability

Small dimensions (155x115x48mm)

Datakom DKG307 Control Module

Description

The DKG-307 is a comprehensive AMF unit for a single generating set operating in standby mode.

◆In AUTOMATIC position, DKG-307 monitors mains phase voltages and controls the automatic starting, stopping and load transfer of the generating set in case of a mains failure and once the generator is running, it monitors internal protections and external fault inputs. If a fault condition occurs, the unit shuts down the engine automatically and indicates the failure source with the corresponding red led lamp.

⋄The DKG-307 provides a comprehensive set of digitally adjustable timers, threshold levels, input and output configurations and operating sequences. The unauthorized access to program parameters is prevented by the program lock input.All programs may be modified via front panel pushbuttons, and do not require an external unit.

◆The fault conditions are considered in 2 categories as Warnings and Alarms. Measured values have separate programmable limits for warning and alarm conditions.

♦ The service request indicator lamp turns on at the expiration of either engine hours or time limits.

olt is possible to monitor the operation of the system locally or remotely with the WINDOWS based PC utility program.

The unit is designed for front panel mounting. It is fitted into the cut-out with the steel spring removed. Connections are made with 2 part plug and socket connectors.

Pushbutton Controls

STOP / START AUTO, TEST, MANUAL LCD PAGE

Input Functions display on LCD

Generator Volts Volts L1-N, L2-N, L3-N
Generator Volts Volts L1-L2, L2-L3, L3-L1

Generator Amps L1, L2, L3

Generator Frequency Hz

 Mains Volts
 Volts L1-N, L2-N, L3-N

 Mains Volts
 Volts L1-L2, L2-L3, L3-L1

Mains FrequencyHzEngine SpeedRPMPlant Battery VoltsVoltsEngine Hours RunHour

Optional Input Functions

Engine Oil pressure kPa
Fuel level %
Engine Temperature °C

Alarm Channels

Under/over generator voltage

Over-current

Under/over generator frequency

Under/over speed

Charge fail

Emergency stop

Low oil pressure

High engine temperature

Fail to start

Low/high DC battery voltage

Reverse power

Generator phase rotation error

Generator short-circuit protection

Loss of speed sensing signal

Mains out of limits

Volvo Penta Diesel Engine T A D 5 3 1 G E Emission Controlled Generator drive Version Generation Displacement (liter) Air to air intercooler Turbocharged

Information

Power Ratings

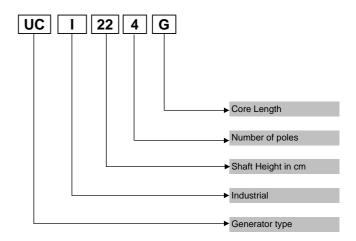
Standby power rating is for the supply of emergency power at variable load for the duration of the non-avalaibality of the mains power supply. No overload capacity is available at this rating. A standby rated engine should be sized for an avarage load factor of 80% based on published standby rating for 500 operating hours per year. Standby ratings should never be applied except in true emergency power failure conditions.

Prime power rating is available for unlimited hours per year with a variable load of which the average engine load factor is 80% of the published power rating, incorporation of a 10% overload for 1 hour in every 12 hours of operation which permitted

Continuous power rating is available for continuous full load operation.No overload is permitted.

Acc. to ISO 3046/1, BS 5514, DIN6271

Newage / Stamford Alternator



Electric Formulas

Values	Formula		
kWe	kWm X E		
kWe	(U x I x 1.73 x pf) / 1000	kVA x pf	
kVA	(U x I x 1.73) / 1000	kWe / pf	
I (Amp)	(kWe x 1000) / (U x 1.73 x pf)	(kVA x 1000) / (U x 1.73)	
Frequency	(Rpm x N°Pole) / (2 x 60)		
Rpm	(2 x 60 x Frequency) / N°Pole		

 kWm: Mechanical Power
 I : Current (A)

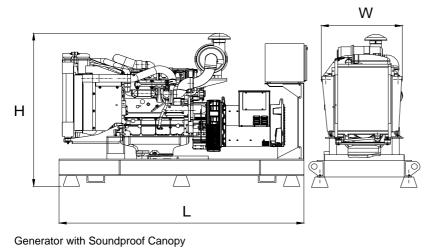
 kWe: Electrical Power
 U : Voltage (V)

 pf : Power factor
 kVA : Power

E : Alternator efficiency Rpm: Revolutions per minute

General Dimensions

Standard Generator

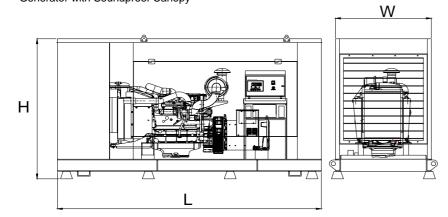


 Length, L
 2,2 m

 Heigth, H
 1,5 m

 Width, W
 0,75 m

 Weight, Total
 1250 kg



 Length, L
 3,3 m

 Heigth, H
 2 m

 Width, W
 1,2 m

 Weight, Total
 1700 kg

Generator Room Layout

