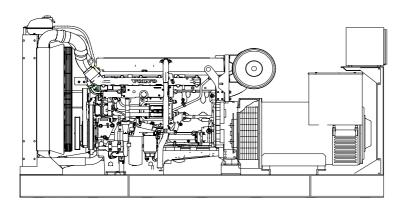



Volvo TAD941GE diesel engine

Newage/Stamford HCI444D alternator





Standard Generator Features

- AMF, Automatic mains failure unit
- Heavy duty type, 6 cylinder, water cooled engine
- ♦ 55°C tropical type radiator
- Starter motor
- Lead acid battery
- Charging alternator
- Battery charge redressor
- Heavy duty, brushless type alternator
- \diamond Base frame with anti-vibration units
- Industrial type silencers
- ♦ Flexible exhaust compensator
- Block water heater unit
- Control panel with digital-automatic main control module
- Fan, fan drive, charging alternator drive and all rotating parts covered
- Radiator matrix covered by metal mesh against the mechanical damages
- Fabricated and welded steel base frame
- Anti-vibration mountings
- Engine and alternator manufacturer test reports
- ♦ Factory load, performance and function tests

Optional Features

- Automatic load transfer panel
- Automatic syncronization and power sharing systems
- Soundproof canopy
- Container type enclosers
- ♦ Road trailer
- ♦ Job-site trailer
- Protection circuit breaker
- Air start
- Remote type radiator
- Base fuel tank
- External type fuel tank
- Automatic fuel transfer system
- Residential silencer

Standby		Prime	
kVA	kW	kVA	kW
330	264	300	240

Volvo TAD941GE Engine

Standard Features

The TAD941GE is a powerful, reliable and economical Generating Set Diesel built on the dependable in-line six design.

Durability & low noise

Designed for easiest, fastest and most economical installation. Well-balanced to produce smooth and vibration-free operation with low noise level. To maintain a controlled working temperature in cylinders and combustion chambers, the engine is equipped with piston cooling. The engine is also fitted with replaceable cylinder liners and valve seats/guides to ensure maximum durability and service life of the engine.

Low exhaust emission

The state of the art, high-tech injection and charging system with low internal losses contributes to excellent combustion and low fuel consumption. The TAD941GE complies with TA-Luft exhaust emission regulations.

Easy service & maintenance

Easily accessible service and maintenance points contribute to the ease of service of the engine.

Engine and Block

*Optimized cast iron cylinder block with optimum distribution of forces without the block being unnessarily heavy.

Wet, replaceable cylinder liners

Piston cooling for low thermal load on pistons and reduced ring temperature

Tapered connecting rods for reduce risk of piston cracking

*Crankshaft induction hardened bearing surfaces and fillets with seven bearings for moderate load on main and high-end bearings

Nitrocarburized transmission gears for heavy duty operation

*Keystone top compression rings for long service life

Viscous type crankshaft vibration damper

Over head camshaft and four valves per cylinder equipped with camshaft damper to reduce noise and vibrations.

Technical Specifications

Manufacturer	VOLVO	توليد كننده
Model	TAD941GE	مدل
Туре	4 cycle, water-cooled,	تيپ diesel engine
Number of cylinders	6	تعداد سيلندرها
Cylinder arrangement	Vertical in-line	آرایش سیلندرها
Displacement, Liters	9.36	جا به جایی
Bore X Stroke, mm	120 X 138	قطر سیلندر x کورس پیستون
Compression Ratio	17.4:1	نسبت تراكم
Combustion System	Direct injection	سيستم احتراق
Aspiration	Turbocharged, air-to-a	سیستم تنفس air charge cooled
Rotation	Anti-clockwise viewed	چرخش on flywheel ا
Gross engine power, kWb	323	قدرت ناخالص موتور
Fan Power, kWm	15	قدرت فن
BMEP gross, bar	28	۔ جریان ہوای احتراق
Exhaust gas temp.(after turbo),	539 °C	جریاں هوای (حضراق دمای گاز خروجی از اگزوز
Exhaust gas flow (after turbo),	52.2 m³ / min	جریان هوای خروجی از اگزوز جریان هوای خروجی از اگزوز
Mean piston speed, m / s	6.9	بریان هوای حروجی از الروز میانگین سرعت پیستون
		ليالكين سرعك پيسترن

Model	Standby kW		Prime kW	
Widder	Gross	Net	Gross	Net
TAD941GE	323	258	294	235

Cooling System

Туре	Tropical, heavy duty type
Ambient temperature, °C	55
Engine+Radiator coolant cap., Liters	41
Jacket coolant flow, Liters / sec	5.5
Cooling airflow, kg / min	6.4 (at 55°C)
Air to air intercooler	

*Belt driven, maintenance-free coolant pump with high degree of efficiency *Efficient cooling with accurate coolant control through a water distribution duct in the cylinder block. Reliable sleeve thermostat with minimum pressure drop

♦Coolant filter as standard

Fuel System

Type of injection system	Direct injection	
Fuel injector	Electronic unit injector	
Delivery/hour at 1500rev/min, Liters	108	
Governor type	Electronic / EMS2	
Non-return fuel valve		
Fuel prefilter with water separator and water-in-fuel indicator / alarm		
◇Gear driven low-pressure fuel pump		
♦Fuel pressure switch		
Self de-aerating system. When replacing filters all fuel stays in the engine		

Fuel Consumption			
liters per hour	%100 Load	71.6 L	
	%75 Load	52.7 L	
	%50 Load	35.8 L	
grams per kWh	%100 Load	205 g/kWh	
	%75 Load	200 g/kWh	
	%50 Load	204 g/kWh	

Lubricating System

Туре	Pressurized
Capacity, Liters	35
Lub oil pressure , bar	3.5-6
♦Full flow oil cooler	

>Full flow disposable spin-on oil filter, for extra high filtration

The lubricating oil level can be measured during operation

Gear type lubricating oil pump, gear driven by the transmission

Electrical System

Alternator	Bosh, 24 Volt 80A
Starter motor (DC)	Melco, 24 Volt
Starter motor power	5.5 kW

Engine Management System 2 (EMS 2), an electronically controlled processing system which optimizes engine performance. It also includes advanced facilities for diagnostics and fault tracing

*The instruments and controls connects to the engine via the CAN SAE J1939 interface and the Control Interface Unit (CIU). The CIU converts the digital CAN bus signal to an anolog signal, making it possible to connect a variety of instruments.

*Sensors for oil pressure, oil temp, boost pressure, boost temp, coolant temp,fuel temp, water in fuel, fuel pressure and two speed sensors.

Newage/Stamford HCI444D Alternator

Standard Features

Winding&Electrical Performance

All generator stators are wound to 2/3 pitch. This eliminates triplen (3rd, 9th, 15th...) harmonics on the voltage waveform and is found to be the optimum design for trouble-free supply of non-linear loads. The 2/3 pitch design avoids excessive neutral currents sometimes seen with higher winding pitches, when in parallel with the mains. A fully connected damper winding reduces oscillations during paralelling. This winding, with the 2/3 pitch and carefully selected pole and tooth designs, ensures very low waveform distortion.

SX440 AVR

With this self-excited system the main stator provides power via the Automatic Voltage Regulator (AVR) to the exciter stator. The high efficiency semiconductors of the AVR ensure positive build-up from initial low levels of residual voltage.

The exciter rotor output is fed to the main rotor through a three-phase full-wave bridge rectifier. The rectifier is protected by a surge suppressor against surges caused, for example, by short circuit or out-of-phase paralleling.

The SX440 will support a range of electronic accessories, including a 'droop' Current Transformer (CT) to permit parallel operation with other ac generators. If 3-phase sensing is required with the self-excited system, the SX421 AVR must be used.

Terminals&Terminal Box

Standard generators are 3-phase reconnectable with 12 ends brought out to the terminals, Which are mounted on a cover at the non-drive end of the generator. A sheet steel terminal box contains the AVR and provides ample space for the customers wiring and gland arrangements. It has removable panels for easy access.

Shaft&Keys

All generator rotors are dynamically balanced to better than BS6861:Part 1 Grade 2.5 for minimum vibration in operation. Two bearing generators are balanced with a half key.

Insulation / Impregnation

The insulation system is class 'H'

All wound components are impregnated with materials and processes designed specifically to provide the high build required for static windings and the high mechanical strength required for rotating components.

Standards

Newage Stamford industrial generators meet the requirements of **BS EN** 60034 and the relevent section of other international standards such as **BS5000,VDE0530, NEMA MG1-32, IEC34, CSA C22.2-100, AS1359** Other standards and certifications can be considered on request

Quaility Assurance

Generators are manufactured using production procedures having a quality assurance level to BS EN ISO 9001.

Model	Standby		Prime	
Widder	kVA	kW	kVA	kW
HCI444D	330	264	300	240

Technical Specifications

Manufacturer	NEWAGE / STAMFC	توليد کننده RD(
Model	HCI444D	مدل
Туре	4-Poles, Rotating Fie	eld, Brushless تيپ
Standby power at rated voltage, \ensuremath{kVA}	330	توان standby در ولتاژ نامے
Efficiency, %	%92.5	راندمان
Power factor	0.8	ضريب قدرت
Phase	3	فاز
Frequency, Hz	50	۔ فرکانس
Speed, Rpm	1500	ر ن سرعت
Voltage, V	380/415	ولتاژ
Excitation	Self excited	سيستم تحريك
Stator windings	2/3 Pitch factor	
Regulation	AVR, Automatic Volta	تنظيم ولتاژ age Regulator
Voltage Regulator	SX440	رگولاتور ولتاژ
Voltage Regulation, %	± 1	درصد تنظيم ولتاژ
R.F.I Suppression	BS EN 61000-6-2 & BS EN 61000-6-4	
	VDE0875G, VDE 08	75N
Waveform distortion	No Load <1.5% Non	distorting balanced
	linear load<5.0%	
Rotor	Dynamic balanced	روتور
Overspeed, Rpm	2250	حداكثر سرعت مجاز
Short circuit current	< 300%	جريان أتصال كوتاه
TIF	Less than 50	
Insultion class	н	كلاس عايق
Construction	Single bearing, direct	
Coupling	Flexible	كويلىنگ
Stator winding	Double layer concent	
Connection	WYE	اتصال
Protection class	IP23	ی کلاس حفاظت
Cooling air volume,m ³ / sec	0.8	دبی هوای خنک کننده

Optional Equipment

 Optional Permanent Magnet Generator (PMG) provides an isolated power supply to the excitation control system

Anti Condensation Heaters

- Air Filters
- Temperature Indication RTD's

Winding Protection Thermistors

Quadrature Droop kit for Parallel Operation

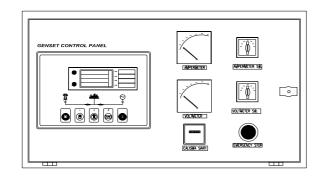
SX421 AVR with 3 Phase Sensing and improved Regulation 0.5%

MX341 (PMG) 1% Regulation with 2 Phase Sensing

MX321 (PMG) with 3 Phase Sensing and improved Regulation 0.5%

Control Panel

Standard Equipments



Deeapse 5220 digital automatic control module

- ♦Hourmeter
- ♦Voltmeter
- Voltmeter commutator
- Ampermeter
- Ampermeter commutator
- Emergency stop button

Deepsea 5220 Control Module Description

The model 5220 is an Automatic Mains Failure Control module.

- $\diamond \mbox{The modul}$ is used to monitor a mains supply and automaticlly start a
- standby generator set.

The module also provides indication of operational status and fault conditions automaticly shutting down the genset and indicating failures by means of an LCD display, and appropriate flashing LED on the front panel.

Selected timers and alarms can be altered by the user from the front panel.
 Alterations to the system are made using the 810 interface and a PC. This interface also provides real time diagnostic facilities

Specifications

- ◊240mm x 172mm dimensions
- \$70mm x 40mm dimensions, 4 segment grafical LCD monitor
- Developed 16-bit Microprocessor design
- Easy comprehended display (Hid-Til-Lit SMD LED technology)
- LED mimic diagram
- SMS messaging capability with suitable GSM Modem
- $\diamond \mathsf{PC}$ software is MS Windows based and allows the operator to control the
- module from a remote location (P810 Software Kit necessary)
- Easy pushbutton controls
- System parameters can be adjusted manually from the front panel
- ◊kVA,kW ve Cosφ measurements
- Communication with MODEM

Pushbutton Controls

STOP / START AUTO, TEST, MANUAL LCD PAGE

Input Functions display on LCD Volts L1-N, L2-N, L3-N Generator Volts Generator Volts Volts L1-L2, L2-L3, L3-L1 Generator Amps Amps L1, L2, L3 Generator Frequency Hz Volts L1-N, L2-N, L3-N Mains Volts Volts L1-L2, L2-L3, L3-L1 Mains Volts Mains Frequency Hz Engine Speed RPM Plant Battery Volts Volts Engine Hours Run Hour Generator total power kVA L1, L2, L3,total kW L1, L2, L3,total Generator total power Generator power factor **Optional Input Functions**

optional input l'anotiono	
Engine Oil pressure	kPa
Fuel level	%
Engine Temperature	C°

Alarm Channels

Under/over generator voltage Over-current Under/over generator frequency Under/over speed Charge fail Emergency stop Low oil pressure High engine temperature Fail to start Low/high DC battery voltage Reverse power Generator phase rotation error Generator short-circuit protection Loss of speed sensing signal Mains out of limits

Environmental Testing Standards

Electromagnetic Compatibility

BS EN 50081-2:1992 and EN 61000-6-4:2000 EMC, Emission Standards for the Industrial Environment

EN 61000-6-2:1999 EMC, Immunity Standards for the Industrial Environment Vibration

VIDIATION

BS EN 60068-2-6 Ten sweeps (up and back down) at 1 octave/minute in each of the three major axes.

5Hz to @ +/-7.5mm constant displacement.

8Hz to 500Hz 2gn constant acceleration.

Temperature

Cold : BS EN 60068-2-1 to -30°C Hot : BS EN 60068-2-2 to 70°C

Humidity

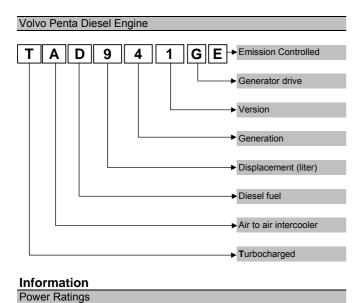
BS EN 2011 part 2.1 93% RH @ 40° for 48 hours

Shock

BS EN 6068-2-27 Three half sine shocks in each of the three major axes 15gn amplitude.11mS duration.

Electrical Safety

BS EN 60950 Low Voltage Dirctive/Safety of information technology equipments, including electrical business equipment



HC I 44 4 D Core Length Number of poles Shaft Height in cm Industrial Generator type

Electric Formulas

Newage/Stamford Alternator

Values	Formula		
kWe	kWm X E		
kWe	(U x I x 1.73 x pf) / 1000	kVA x pf	
kVA	(U x I x 1.73) / 1000	kWe / pf	
I (Amp)	(kWe x 1000) / (U x 1.73 x pf)	(kVA x 1000) / (U x 1.73)	
Frequency	(Rpm x N°Pole) / (2 x 60)		
Rpm	(2 x 60 x Frequency) / N°Pole		

kWm: Mechanical Power

kWe : Electrical Power

- pf : Power factor
- E : Alternator efficiency
- I : Current (A)
 U : Voltage (V)
 kVA : Power
 Rpm: Revolutions per minute

overload capacity is available at this rating.A standby rated engine should be sized for an avarage load factor of 80% based on published standby rating for 500 operating hours per year.Standby ratings should never be applied except

Prime power rating is available for unlimited hours per year with a variable load of which the average engine load factor is 80% of the published power rating, incorporation of a 10% overload for 1 hour in every 12 hours of operation which permitted

Standby power rating is for the supply of emergency power at variable load for the duration of the non-avalaibality of the mains power supply.No

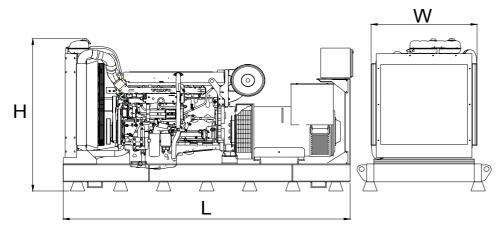
Continuous power rating is available for continuous full load operation.No overload is permitted.

Acc. to ISO 3046/1, BS 5514, DIN6271

in true emergency power failure conditions.

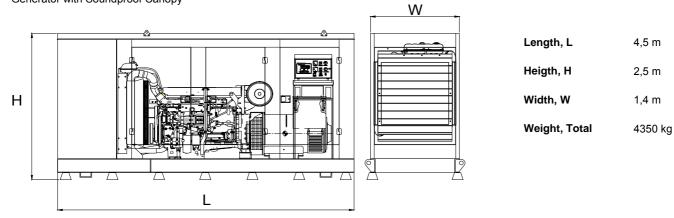
General Dimensions

Standard Generator



Length, L	3 m
Heigth, H	1,7 m
Width, W	1,1 m
Weight, Total	3150 kg

Generator with Soundproof Canopy



Generator Room Layout

